Specification echnical

COH-A2 Carbon Monoxide Hydrogen Sulfide



sense

Introduction

Personal gas safety monitors can be found in almost every industry, with the requirement for multiple gas detection becoming commonplace. Most of these gas detectors measure both Carbon Monoxide and Hydrogen Sulfide.

Alphasense new 2sense H_2S+CO gas sensor allows designers to reduce significantly their gas detector size and cost. The patented 2sense uses a new approach to dual gas sensor design.

A larger version of the D2 sensor, which has a proven track record in the field over many years, the 2sense does not compromise performance or long term stability peor solution when measuring both H.S. and CO.

over the standard two-sensor solution when measuring both H₂S and CO.

Specification Carbon Monoxide Channel

PERFORMANCE	Sensitivity Response time Zero current Resolution Range Linearity Overgas limit	nA/ppm in 400ppm CO t ₉₀ (s) from zero to 400ppm CO ppm equivalent in zero air rms noise (ppm equivalent) ppm CO limit of performance warranty ppm error at full scale, linear at zero and 400 ppm CO maximum CO for stable response to gas pulse	50 to 100 < 35 -3 to +3.5 < 0.5 1,000 10 to 40 5,000
LIFETIME	Zero drift Sensitivity drift Operating life	ppm equivalent change/year in lab air % change/year in lab air, monthly test months until 80% original signal (24 month warranted)	< 0.5 < 4 24
ENVIRONMENTAL		% (output @ -20°C/output @ 20°C) @ 100ppm CO % (output @ 50°C/output @ 20°C) @ 100ppm CO ppm equivalent change from 20°C ppm equivalent change from 20°C	35 to 45 120 to 140 0 to 5 0 to -20
CROSS SENSITIVITY	Filter Capacity H ₂ S sensitivity H ₂ sensitivity NO ₂ sensitivity Cl ₂ sensitivity NO sensitivity SO ₂ sensitivity C ₂ H ₄ sensitivity NH ₃	ppm-hours of Hydrogen Sulfide % measured gas @ 20ppm H_2S % measured gas @ 400ppm H_2 @ 20°C % measured gas @ 10ppm NO_2 % measured gas @ 10ppm CI_2 % measured gas @ 50ppm NO % measured gas @ 20ppm SO_2 % measured gas @ 400ppm C_2H_4 % measured gas @ 20ppm NO NO NO NO NO NO NO NO	nd < 10 < 8 < 3 < 0.1 < 50 < 1 < 60 < 0.1
KEY SPECIFICATIONS	Temperature range Pressure range Humidity range Storage period Load resistor Weight	°C kPa %rh continuous (see note below) months @ 3 to 20°C (stored in sealed pot) Ω (recommended) g	-30 to 50 80 to 120 15 to 90 6 10 to 47 < 6

Note: Above 85% rh and 40^oC a maximum continuous exposure period of 10 days is warranted. Where such exposure occurs the sensor will recover normal electrolyte volumes, when allowed to rest at lower %rh and temperature levels for several days.



At the end of the product's life, do not dispose of any electronic sensor, component or instrument in the domestic waste, but contact the instrument manufacturer, Alphasense or its distributor for disposal instructions.

NOTE: all sensors are tested at ambient environmental conditions, with 47 ohm load resistor, unless otherwise stated. As applications of use are outside our control, the information provided is given without legal responsibility. Customers should test under their own conditions, to ensure that the sensors are suitable for their own requirements.

Performance DataCarbon Monoxide Channel

Figure 1 CO Channel Sensitivity Temperature Dependence

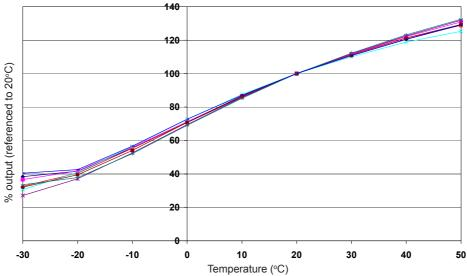


Figure 1 shows the % variation in sensitivity caused by changes in temperature.

The data is taken from a typical batch of sensors.

Figure 2 CO Channel Zero Temperature Dependence

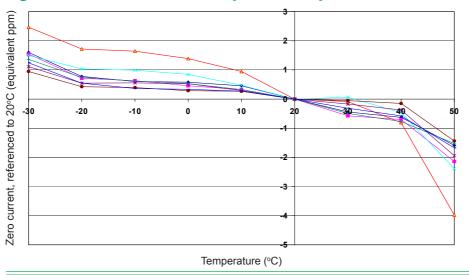


Figure 2 shows the variation in zero output caused by changes in temperature, expressed as ppm gas equivalent, referenced to the zero at 20°C.

This data is taken from a typical batch of sensors.

Figure 3 CO Channel Response to 800ppm CO

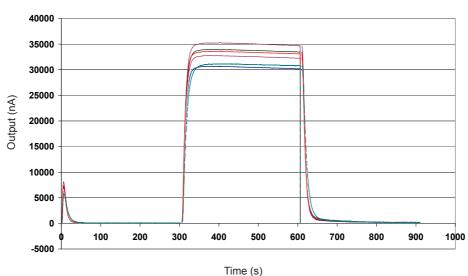


Figure 3 shows the response for a batch of sensors tested with 400ppm CO. The fast, stable response shows a robust sensor that operates well above its specification.

iSweek www.isweek.com

pecification

echnica



Specification

Technica

COH-A2 Specification contd.



Figure 4 Schematic Diagram



Specification Hydrogen Sulfide Channel

PERFORMANCE	Sensitivity Response time Zero current Resolution Range Linearity Overgas limit	nA/ppm in 20ppm H ₂ S t ₉₀ (s) from zero to 20ppm H ₂ S @ 20°C ppm equivalent in zero air rms noise (ppm equivalent) ppm H ₂ S limit of performance warranty ppm error at full scale, linear at zero and 20ppm H ₂ S maximum ppm H ₂ S for stable response to gas pulse	600 to 950 < 30 0 to -0.3 < 0.05 200 0 to -3 400
LIFETIME	Zero drift Sensitivity drift Operating life	ppm equivalent change/year in lab air % change/year in lab air, monthly test months until 80% original signal (24 month warranted)	< 0.1 < 2 24
ENVIRONMENTAL		C % (output @ -20°C/output @ 20°C) @ 20ppm H ₂ S C % (output @ 50°C/output @ 20°C) @ 20ppm H ₂ S ppm equivalent change from 20°C ppm equivalent change from 20°C	80 to 90 105 to 115 < ±0.05 < 0 to 0.2
CROSS SENSITIVITY	NO ₂ sensitivity Cl ₂ sensitivity NO sensitivity SO ₂ sensitivity CO sensitivity H ₂ sensitivity C ₂ H ₄ sensitivity NH ₃ sensitivity	% measured gas @ 10ppm NO_2 % measured gas @ 10ppm Cl_2 % measured gas @ 50ppm NO % measured gas @ 20ppm SO_2 % measured gas @ 400ppm CO % measured gas @ 400ppm H_2 % measured gas @ 400ppm C_2H_4 % measured gas @ 20ppm NH_3	< -25 < -12 < 30 < 11 < 7 < 0.2 < 0.5 < 0.1

Note: Above 85% rh and 40^oC a maximum continuous exposure period of 10 days is warranted. Where such exposure occurs the sensor will recover normal electrolyte volumes, when allowed to rest at lower %rh and temperature levels for several days.

Specification echnica

Performance DataHydrogen Sulfide Channel

Figure 5 H₂S Channel Response to 25ppm H₂S

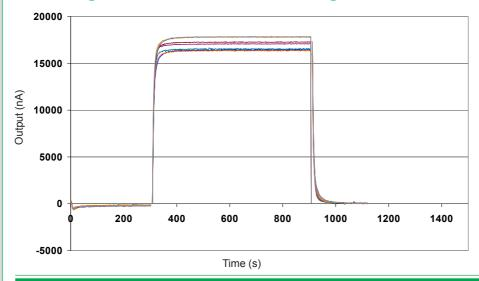


Figure 5 shows response to $25ppm H_2S$. Sensor shows a fast and stable response and recovery and repeatable sensitivity.

Figure 6 H₂S Channel Sensitivity Temperature Dependence

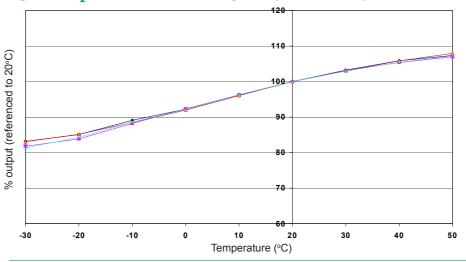


Figure 6 shows the % variation in sensitivity caused by changes in temperature.

The data is taken from a typical batch of sensors.

Figure 7 H₂S Channel Zero Temperature Dependence

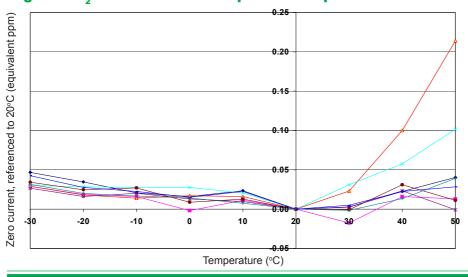


Figure 7 shows the variation in zero output caused by changes in temperature, expressed as ppm gas equivalent, referenced to the zero at 20°C.

This data is taken from a typical batch of sensors.

iSweek www.isweek.com