# 4HS+ CiTiceL®

Hydrogen Sulfide (H<sub>2</sub>S) Gas Sensor Part Number: 2112B2025



# **Key Features & Benefits:**

- Industry leading reliability
- Improved performance variability

# **Technical Specifications**

#### **MEASUREMENT**

Operating Principle | 3-electrode electrochemical

Measurement Range 0-100 ppm Maximum Overload 500 ppm Filter None

Sensitivity 0.7 ± 0.15 μA/ppm

Repeatability  $< \pm 5\%$ 

Linearity Linear < ±5%

#### **ELECTRICAL**

Recommended Load Resistor  $\mid 5 \Omega \mid$ 

Bias Voltage | Not required

#### **MECHANICAL**

Housing Material Noryl 110
Weight 5g (approx.)
Orientation

#### **ENVIRONMENTAL**

Typical Applications | Portable life safety

Operating Temperature Range:

Continuous -20°C to +40°C
Intermittent -40°C to +55°C

Operating Pressure Range | 1 atm ± 10% Operating Humidity Range:

Continuous 15% to 90% RH non-condensing

### **INTRINSIC SAFETY DATA**

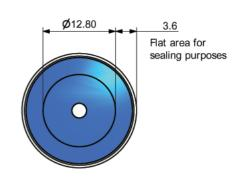
Maximum at 500ppm | 0.5 mA Maximum o/c Voltage | 0.8 V Maximum s/c Current | <1.0 A

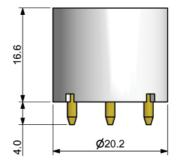
#### LIFETIME

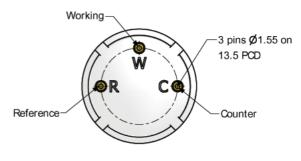
Long Term Output Drift | < 20% per annum
Recommended Storage Temp | 10°C to +30°C
Expected Operating Life | 2 years in air

Storage Life 6 months in sealed container
Standard Warranty 18 months from date of despatch

# **Product Dimensions**







All dimensions in mm All tolerances ±0.15mm unless othewise stated

**IMPORTANT NOTE:** All performance data is based on conditions at 20°C, 50%RH and 1013mBar, using City Technology recommended circuitry. For sensor performance data under other conditions, refer to the Characterisation Note and Technical Note.

Tracking Number: 2112M2025 Doc. Ref.: 4hs+e.pmd Issue 2

9th March 2010

Page 1 of 2



# **Poisoning**

CiTiceLs are designed for operation in a wide range of environments and harsh conditions. However, it is important that exposure to high concentrations of solvent vapours is avoided, both during storage, fitting into instruments, and operation.

When using sensors with printed circuit boards (PCBs), degreasing agents should be used before the sensor is fitted. Do not glue directly on or near the CiTiceL as the solvent may cause crazing of the plastic.

# **Cross Sensitivity Table**

Whilst CiTiceLs are designed to be highly specific to the gas they are intended to measure, they will still respond to some degree to various gases. The table below is not exclusive and other gases not included in the table may still cause a sensor to react.

Gas	Concentration Used (ppm)	Reading (ppm H2S)
Carbon Monoxide	100	<2
Sulphur Dioxide	2	0
Nitrogen Dioxide	3	0
Nitric Oxide	25	0
Chlorine	0.5	0
Ethylene	100	0
Carbon Dioxide	5000	0
Ammonia	50	0

The cross-sensitivity values quoted are based on tests conducted on a small number of sensors. They are intended to indicate sensor response to gases other than the target gas. Sensors may behave differently with changes in ambient conditions and any batch may show significant variation from the values quoted.

**WARNING:** By the nature of the technology used, any electrochemical or catalytic bead sensor can potentially fail to meet specification without warning. Although City Technology makes every effort to ensure the reliability of our products of this type, where life safety is a performance requirement of the product, and where practical we recommend that all sensors and instruments using these sensors are checked for response to gas before use.

Every effort has been made to ensure the accuracy of this document at the time of printing. In accordance with the company's policy of continued product improvement City Technology Limited reserves the right to make product changes without notice. No liability is accepted for any consequential losses, injury or damage resulting from the use of this document or from any omissions or errors herein. The data is given for guidance only. It does not constitute a specification or an offer for sale. The products are always subject to a programme of improvement and testing which may result in some changes in the characteristics quoted. As the products may be used by the client in circumstances beyond the knowledge and control of City Technology Limited, we cannot give any warranty as to the relevance of these particulars to an application. It is the clients' responsibility to carry out the necessary tests to determine the usefulness of the products and to ensure their safety of operation in a particular application.

Performance characteristics on this data sheet outline the performance of newly supplied sensors. Output signal can drift below the lower limit over time.

Tracking Number: 2112M2025 Doc. Ref.: 4hs+e.pmd Issue 2

Page 2 of 2

9th March 2010