

### **Aquaculture Optical Dissolved Oxygen Sensor**

User Manual (Version V1.2)



iSweek.com

## Introduction

Thanks for choosing Yosemite Technologies'instrument!

Please read this manual carefully before using this product, and keep this manual in safe place for future reference.

Please follow the instructions and procedures stated in this manual.

To ensure after sales warranty coverage, please follow the user instructions and maintenance procedures stated in this manual. Any damage and lost caused by improper use of this product will not be covered by factory warranty. Please keep all documents, and if you have any questions, please do not hesitate to contact Yosemite Technologies' customer services.

Remove the instrument from package material and examine it to make sure that there is no damage occurred during shipment. If there is any damage, please contact Yosemite Technologies Customer Service immediately. Save all materials until you are sure that the instrument functions properly. Any damage or defective items must be returned in their original packaging material.



## Y505-A Optical Dissolved Oxygen Sensor

DO monitoring is the most critical water quality parameter in aquaculture.

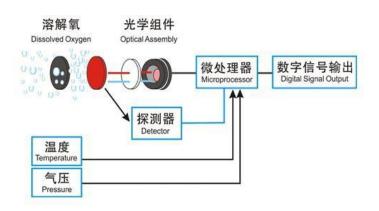
Yosemitech ODO series aquaculture optical dissolved oxygen sensor is specially designed for aquaculture applications. With embedded temperature sensor and robust RS485 digital signal output, the sensor can be seamlessly connected to Yosemitech's online controller. The sensor can be easily integrated into wireless sensor network and automation controls.

#### **Features**

- Digital output, support RS485 / MODBUS
- No membrane, No electrolyte, No chemical interference, No frequent calibration required
- No oxygen consumption, No flow dependent
- Specially designed for aquaculture application

#### **Principle of Operation:**

Yosemitech Optical dissolved oxygen sensor measures dissolved oxygen using the principle of oxygen dynamic luminescence quenching technique. When blue light excites sensor film, the sensing film emits red light. The phase difference between the blue excitation and returned red emission is measured, and the result is used to calculate DO concentration.



#### Ordering:

| Model Description                    | Model # |
|--------------------------------------|---------|
| Aquaculture Optical Oxygen<br>Sensor | Y505-A  |
| Online Controller                    | Y610-B  |

#### Accessory:

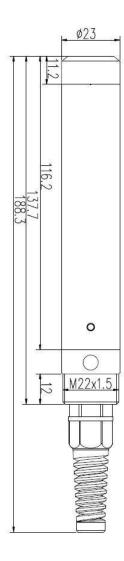
| Model Description      | Model # |
|------------------------|---------|
| Y505-A replacement Cap | Y9003   |

ISweek www.isweek.com

Add: 16/F, Bldg. #3, Zhongke Mansion, No.1 Hi-Tech S. Rd, Hi-Tech Park South, Shenzhen, Guangdong, 518067 P.R.China











# Y505-A Technical Specifications

| Range                     | 0-20mg/L or 0-200% Saturation                 |
|---------------------------|---|
| Response Time             | 40 Sec  |
| Housing IP Rating         | IP68  |
| Accuracy                  | 3%  |
| Drift                     | <1% per year                                  |
| Working Temperature Range | 0~50℃   |
| Temperature Accuracy      | ±0.5℃   |
| Interface                 | Support RS-485, MODBUS protocols              |
| Installation thread       | M22*1.5 mm                                    |
| Power Requirements        | DC 6~12V +/-5%, current <50mA                 |
| Temperature Sensor Type   | NTC   |
| Sensor OD                 | 23mm  |
| Sensor Length             | 188.3 mm                                      |
| Cable Length              | 10m standard; 5m, 15m, and 30m optional       |
| Calibrations              | Support one point and two-points calibrations |
| Sensor Cap Lifetime       | 1 Year (at normal use)                        |
| Body materials            | POM and Stainless steel                       |

<sup>\*</sup> PRODUCT SPECIFICATIONS AND DATA ARE SUBJECT TO CHANGE WITHOUT NOTICE



### Y505-A Maintenance

#### 1. Maintenance Schedule

Unlike traditional electrical chemical sensors, optical DO sensors require low maintenance. There are no need for frequent solution filling and calibrations.

| Maintenance task                    | Frequency                              |
|-------------------------------------|--|
| Sensor cleaning                     | Every 30 days                          |
| Sensor and sensor cap inspection    | Every 30 days                          |
| Sensor cap replacement              | Every one year                         |
| Calibration (if required of agency) | Calibration based on required schedule |

Note: above schedule is only for reference, customers should make on their own judgment based on their applications. Yosemite Technologies' sensor cap may be used longer than one year, we recommend to replace the sensor cap per year to ensure performance.

#### 2. Routine Maintenance

#### DO Probe:

- •Inspect all sensor connectors for corrosion and replace sensors if necessary.
- Inspect sensor o-rings and replace if necessary
- •After prolonged storage, calibration of the sensor is required.
- •After use, rinse the sensor body with tap water, dry it, and put on storage cap. Keep DO sensor storage cap wet to moisturize DO membrane surface.
- •DO NOT DRYOUT DO SENSOR CAP!
- Inspect the sensor for scratches or cracks, if any are present, replacement of sensor cap may be needed.

#### Cable:

Cable's minimum bending radius is 15mm. The wires inside the cable may break if it is under long term stressed condition.

#### 3. Sensor Cap care and Storage

Sensor cap storage: if the senor do not in use, store the sensor in its storage cup. Store the sensor cap in water saturated air. If sensor cap has been dried out, please submerge the sensor cap in warm (about 40 -50°C) water for 48 hours.

Do not expose sensor cap under direct sunlight, keep surface clean, dirty or scratch will cause inaccurate reading.

If DO membrane surface is dirty, try to rinse the surface with tap water first. If necessary, please gently wipe the surface with lens cleaning tissues that has been moistened with clean water. Do not use organic solvents to clean the sensor cap.



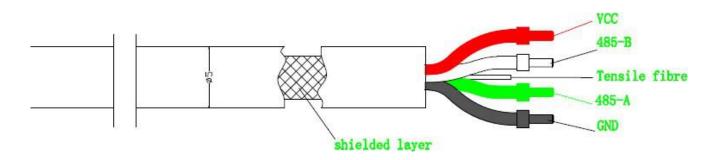
## Y505-A Cable

- 1, DO Sensor Dimensions
  - 23x188.3 mm(Φ xL)
- 2 Power Supply Requirements

Power Supply DC 6~12V +/-5%, Current <50mA 3

Sensor Cable

4 wire AWG-24 or AWG-26 shielding wire. OD=5mm



- 1: Red—Power (VCC)
- 2: White—485 Date B (485 B)
- 3: Green ---485 Date\_A (485\_A)
- 4: Black --- Ground (GND)
- 5: Bare wire ---- shield



# **Common Trouble Shootings**

| Error  | Possible Cause                     | Solution                        |
|--|------------------------------------|---------------------------------|
| No data displayed on controller (if sensors are connected) | Connection issue                   | Reconnect sensor to controller  |
|  | Cable failure                      | Contact customer service        |
|  | Bad sensor cap or loose sensor cap | Reinstall sensor cap or replace |
| Unstable DO reading  | Dirty sensor cap                   | Clean sensor cap                |
|  | Damaged sensor cap                 | Replace sensor cap              |
|  | Sensor cap expired                 |                                 |
| Bad Temperature reading                                    | Bad connection                     | Reconnect sensor to controller  |
|  | Dirty temperature sensor           | Clean sensor                    |



## Warranty

Yosemite Technologies online dissolved oxygen sensor and controller are warranted for one (1) year from date of purchase against any material and manufacturing workmanship. Within the warranty period, Yosemite Technologies Environmental Technologies will repair or replace, free of charge, any product that Yosemite Technologies determines to be covered by warranty.

#### **Limitation of Warranty**

This limited warranty does not cover any damage, deterioration or malfunction resulting from any alternation, modification, improper or unreasonable use or maintenance, misuse, abuse, accident, neglect, exposure to fire, improper packing and shipping, lightning, power surges, or other acts of nature. This limited warranty does not cover any damage, deterioration or malfunction resulting from any unauthorized tampering with this product, any repairs attempted by anyone unauthorized by Yosemite Technologies.

This limited warranty does not cover cost of shipping the product back to Yosemite Technologies, or any travel cost related the repair work.

Only the original purchaser of this product is covered under this limited warranty. This limited warranty is not transferable to subsequent purchasers or owners of this product.